

Message from the School

Lee Montessori offers an individualized curriculum where students work at their own pace while participating in a mixed-age community. Our primary classrooms serve children in PK3 through 1st Grade, and the school will eventually grow to PK3-6th.

	East End	School Ir	nstructional Hours
UBLIC CHARTER SCHOOLS 2345 R STREET SE, Washington Ward 8 (202) 996-6700	FESSORI	Monday: Tuesday: Wednesday: Thursday: Friday:	08:30 AM - 03:45 PM 08:30 AM - 03:45 PM 08:30 AM - 03:45 PM 08:30 AM - 03:45 PM 08:30 AM - 03:45 PM
Total Students (2021-22 Ever-Enrolled): 169		School Uniforms Required: Yes	
Total Teachers: 12		Bus Line(s): 30, 32	
Total School Leaders: 2		Metro Line(s): No Metro station nearby	
Grades Served: PK3, PK4, KG, 1, 2		Before Care Offered: Yes	
Principal: Ebony Crawford		• Cost: Sliding Scale	
Title-I Status: No		After Care Offered: Yes	
Local Education Agency (LEA): Lee Montessori PCS		• Cost: Sliding Scale	
ool Program	Parent Organization	1	Extracurricular &

School Program Information

Montessori **Restorative Justice** Program School Garden

Parent Organization

Parent Organization Offered: Yes

Parent Organization Contact: Broderick Morgan (eastendfta@leemontessori.org)

Parent Organization Website: www.leemontessori.org/east-end-fta

racumcular **Enrichment Activities**

Art Music Physical Education Gardening





Lee Montessori PCS - East End

28 School Enrollment

The ever-enrolled count is the total number of students who are enrolled at any point during the school year; a student who attends a school for one day or 180 days is counted the same way. For this reason, the ever-enrolled count will always be larger than the audit count.

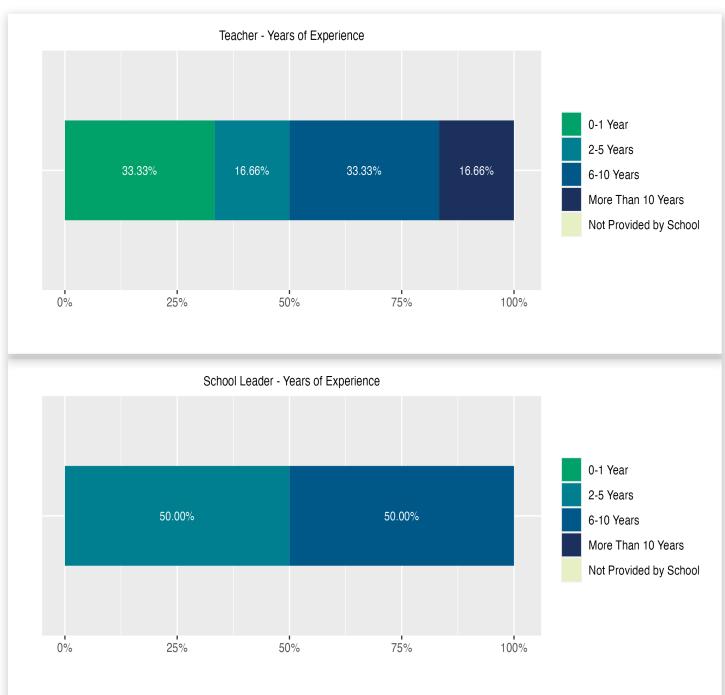






Teacher and School Leader Data

This page includes information about teacher experience levels in DC Public Schools and public charter schools. For DC Public Schools, it also includes information about credentialed and in-field teachers.



School Safety and Discipline

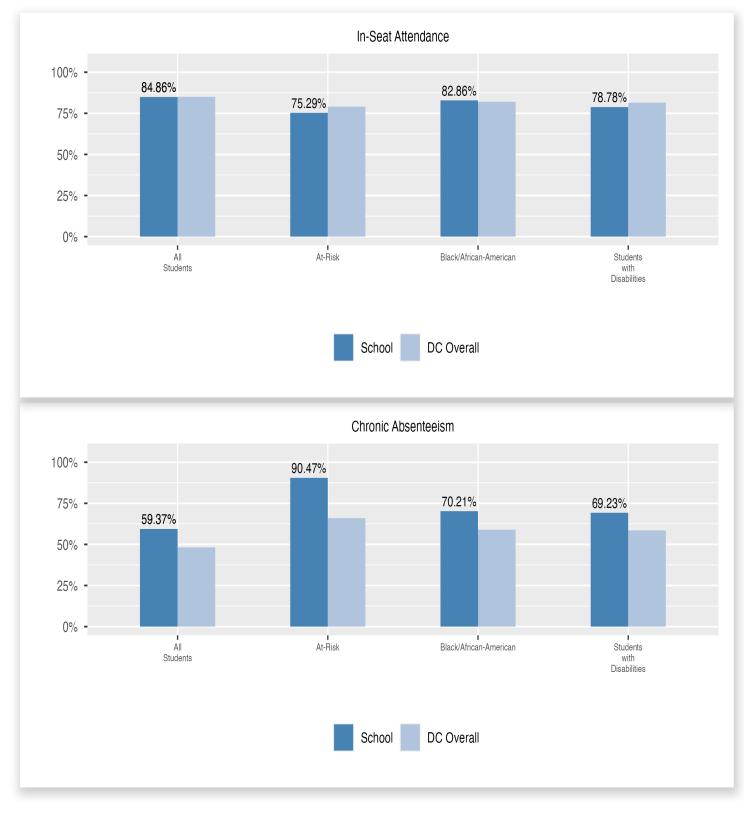
Information about discipline and school safety in DC, in accordance with the U.S. Department of Education's Civil Rights Data collection, including suspensions and expulsions for students, school related arrests, reported incidents of violence, bullying, and harassment are available in the OSSE Discipline report and data files (https://osse.dc.gov/page/data-and-reports-0).



Lee Montessori PCS - East End

Attendance

Review information on attendance below, including in-seat attendance for all students (there is a separate measure of attendance for pre-K students, since pre-K is not compulsory), and the percentage of students chronically absent, meaning that they miss at least 10% of the school days for which they are enrolled throughout the school year at the school.

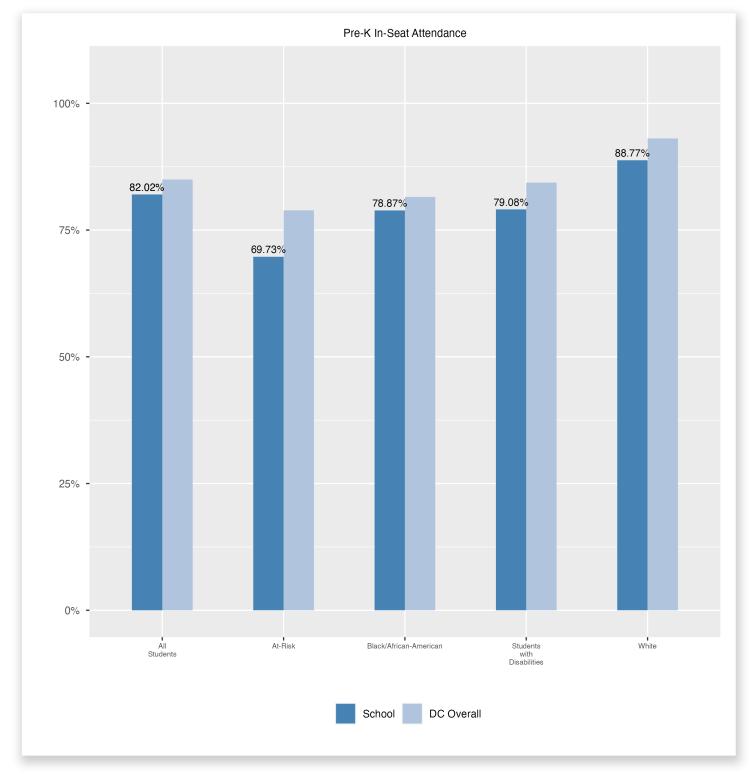






Here-K In-Seat Attendance

Review information on attendance at the school. This includes in-seat attendance for all students (including a separate measure of attendance for pre-K students, since pre-K is not compulsory), the percentage of students chronically absent, meaning that they miss at least 10% of the school days for which they are enrolled throughout the school year at the school.







Student Enrollment Changes

Explore information on how much the population at the school changes throughout the year or from year to year. It shows information about changes in enrollment, including whether students leave or enter the school mid-year, and whether eligible students choose to re-enroll in the school.

